

September 2022

Public Housing Quarterly Report

The Public Housing Quarterly Report is published by the Ministry of Housing and Urban Development. It provides the latest data on public housing supply and demand, housing support, and the movement of people through the public housing system.

In this report

Public Homes

Kāinga Ora3
Community Housing Providers
Supporting Housing Needs
Transitional Housing5
Emergency Housing Special Needs Grant
Housing First7
Housing Support
Income-Related Rent Subsidy 8
Accommodation Supplement & Temporary Additional Support
Housing Support Products
Public Housing Demand
Housing Register10
Transfer Register11
Regional Overview
People Housed
Public Housing System Overview – September 2022

The Public Housing Quarterly Report is released by the Ministry of Housing and Urban Development (HUD).
HUD formed on 1 October 2018 to deliver the Government's housing and urban development programme to end homelessness, make housing affordable and cities more liveable.
The Public Housing Quarterly Report contains information on public housing and housing support from HUD, the Ministry of Social Development and Kāinga Ora.

As at 30 September 2022, there are 76,834 public housing homes. Consisting of 65,121 Kāinga Ora and 11,713 registered Community Housing Provider properties.

In the September quarter transitional housing places increased to 5,738 places. Compared to September 2021 transitional housing places have increased by 1,028.

Compared to September 2021 public housing occupied homes have increased by 1,225 homes.

5,220 households have been accepted into the Housing First Programme and 2,919 of these households have been placed in housing.

During this quarter the number of applicants from the Housing Register placed in public housing has increased by 3% to 1,626 applicants. This quarter the Housing Register has decreased by 6% over the previous quarter, and is up 2% on the same time last year.

Public Homes

Public homes are properties owned or leased by Kāinga Ora and registered Community Housing Providers (CHPs) that can be tenanted by people who are eligible for public housing.

There are currently 76,834 public homes, an increase of 563 from the previous quarter (76,271). Of these, 65,121 homes are provided by Kāinga Ora, and 11,713 community houses are provided by 57 registered Community Housing Providers across New Zealand.



Kāinga Ora

Kāinga Ora is the primary provider of public housing in New Zealand. They own and manage 65,121 homes across the country which accommodates more than 180,000 people.



61,010

Kāinga Ora IRRS Places

(61,064 - 30 June 2022)



1,575

Kāinga Ora Market Renters

(1,474 - 30 June 2022)



889

Kāinga Ora Short-term Vacant

(785 - 30 June 2022)



1,647

Kāinga Ora Long-term Vacant

(1,547 - 30 June 2022)

- · Kāinga Ora short-term vacant properties are those that are currently between tenancies and are about to be re-tenanted.
- As advised by Kāinga Ora, Kāinga Ora long-term vacant properties are generally vacant for the following reasons: undergoing major repairs or upgrades, pending redevelopment, or properties that are pending sale, lease expiry or demolition.
- · Kāinga Ora short-term vacant and Kāinga Ora long-term vacant excludes Community Group Housing managed by Kāinga Ora.
- · Number of community house represents existing tenancies and does not include vacant properties.

Community Housing Providers

Community Homes are homes owned, leased or managed by non-governmental organisations (NGOs) or independent government subsidiaries.

CHPs are diverse in size and structure, offering a range of housing options and specialised support services. Providers span from local iwi and charitable trusts to large scale Government-council partnerships, and are located across the country.

Since 2014, registered CHPs have become eligible to receive Income-Related Rent Subsidy. Some providers are also contracted by the Ministry to provide support services for Government programmes such as Housing First and Transitional Housing.

Over the September quarter, registered CHPs have increased their total tenancies by 312.



11,485

Registered CHP IRRS Places

(11,227 - 30 June 2022)



228

Registered CHP Market Renters

(174 - 30 June 2022)

Supporting Housing Needs

The Ministry of Housing and Urban Development (HUD) and the Ministry of Social Development (MSD) provide a range of financially based housing products and services to help people with their housing needs, from addressing homelessness to emergency housing grants to transitional housing.

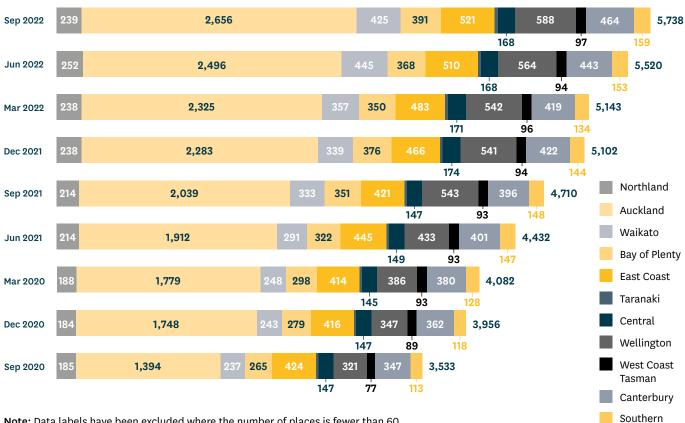
Transitional Housing

An additional 218 transitional housing places became available in the quarter, with a total of 5,738 places secured for tenanting.

What is transitional housing?

The intention of transitional housing is to provide housing and support to vulnerable households, and support to transition to long-term housing. The specific nature of the support and intensity of this support, for each household, will vary according to the characteristics and needs of the household.

Transitional Housing Places



Note: Data labels have been excluded where the number of places is fewer than 60.

Transitional Housing places include newly built properties, re-purposed properties and properties leased from the private market.

We contract skilled social service providers to manage the transitional housing properties and support the tenants with social services.

5,738 Places secured for tenanting as at 30 September 2022 (5,520 - 30 June 2022)

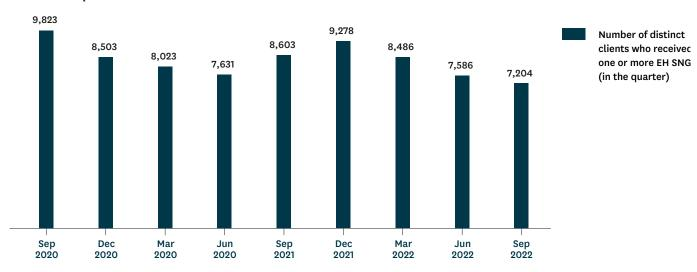
Emergency Housing Special Needs Grant

The number of Emergency Housing Special Needs Grants (EH SNGs) administered by MSD decreased compared to the last quarter.

The purpose of the EH SNG is to help individual and families with the cost of staying in short-term accommodation (usually a motel) if they are temporarily unable to access a contracted transitional housing place or private rental.

The EH SNG pays for short-term accommodation for up to seven days at a time.

EH SNG recipients



31,164

EN SNG Grants in quarter ending 30 September 2022

(32,700 – quarter ending 30 June 2022) 7,204

Individual clients granted an EN SNG in quarter ending 30 September 2022

(7,586 – quarter ending 30 June 2022)

\$91.7 million

Total EH SNG amount granted in quarter ending 30 September 2022

(\$97.3 million – quarter ending 30 June 2022)

- · This is a count of grants. A client can have more than one grant in the time period.
- Emergency Housing assistance payments are granted as Special Needs Grants.
- · The total amount granted may not be the same as the amount spent.

Housing First

Housing First is a collective response to homelessness in a community. It offers people immediate access to housing and then wraps around tailored support for as long as needed, to help people remain housed, and address the issues that led to their homelessness.

HUD's role in Housing First is to bring together local health and social service providers, housing providers, local government, iwi, and other agencies to develop to localised community response to homelessness.

No Housing First collective or programme is the same because no community or region is the same. We facilitate the development of a fit-for-purpose community programme around a series of core Housing First principles.

5,220

Households accepted into the programme

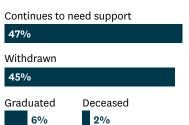
(4,804 - 30 June 2022)

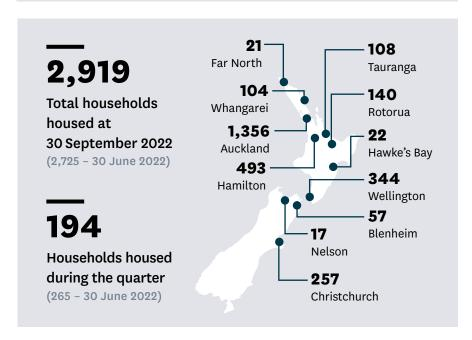
416

Households accepted into the programme during the quarter

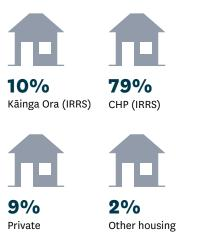
(364 - 30 June 2022)

Housing outcomes:

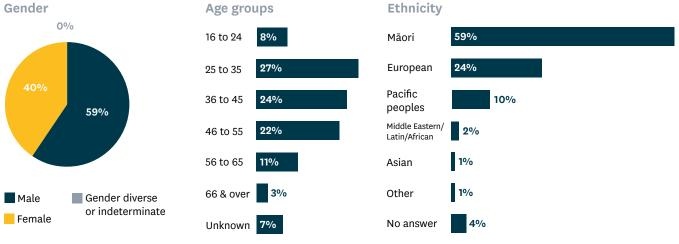




Households housed were placed in the following homes:



About the clients in the programme:



- · Housing First providers report on sex but do not collect data on gender.
- Ethnicity is based on the primary applicant within a participating household.
- Percentages may not add to 100 due to rounding.

Housing Support

Support is provided to anyone who needs assistance with housing. Support ranges from assistance to sustain private housing to subsidised public housing to transitional housing and emergency housing special needs grants.

\$1,039.6 million

Total housing support provided in the quarter ending 30 September 2022

(\$1,030.5 million - 30 June 2022)



\$350.4 million

Income-Related Rent Subsidy



\$500.1 million

Accommodation Supplement



\$94.3 million

Temporary Additional Support



\$91.7 million

Emergency Housing Special Needs Grant



\$3.0 million

Housing Support Products

Income-Related Rent Subsidy

Income-Related Rent Subsidy (IRRS) payments for individual households increased from last quarter, with the total number of IRRS occupied homes increasing by 204 over the September quarter.

The majority of public housing tenants (72,495) receive an Income-Related Rent Subsidy (IRRS). A further 1,803 public housing tenants pay market rent. Market rent is set by the public housing provider according to comparable rent charged for other properties of a similar type, size and location.

Income-Related Rent (IRR) is a subsidised rent scheme for public housing tenants with low incomes. IRR is calculated based on a tenants' accessible income and their household type. The amount of rent payable by these tenants is limited to no more than 25% of their net income. The Ministry of Housing and Urban Development pays IRRS to registered housing providers to cover the balance between the tenant's rental payment and the market rent for the property.

Income-Related Rent Subsidy - Places and Spend



The total number of IRRS tenancies has increased by 1% on the same time last year, while market rent tenancies have increased by 45%.

\$27.0 million

IRRS payments per week

(\$27.1 million - 30 June 2022)

72,495

IRRS places as at 30 September 2022

(72,291 - 30 June 2022)

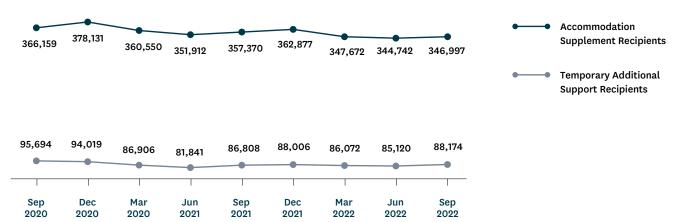
Note: The IRRS payment figure is a weekly average based on a quarterly total of \$350 million.

Accommodation Supplement & Temporary Additional Support

The number of people receiving the Accommodation Supplement (AS) and Temporary Additional Support (TAS) has increased in the September quarter.

Accommodation Supplement is a weekly payment to assist people who are not in public housing, with their rent, board or the cost of owning a home. A person does not have to be receiving a benefit to qualify for AS.

Accommodation Supplement and Temporary Additional Support recipients



Total recipients of the AS decreased by 3% compared to the same time last year, and increased by 1% when compared to last quarter. Total recipients of TAS increased by 2% on the same time last year, and increased by 4% from last quarter.

346,997

People receiving **Accommodation Supplements** as at 30 September 2022

(344,742 - 30 June 2022)

\$38.5 million

Accommodation Supplement payments per week

(\$37.7 million - 30 June 2022)

88,174

People receiving **Temporary Support** as at 30 September 2022 (85,120 - 30 June 2022)

\$7.3 million

Temporary Additional Support payments per week

(\$6.8 million - 30 June 2022)

Note:

Accommodation Supplement figures excludes Special Benefit (which was replaced by TAS in April 2006, but continues to be grand-parented to clients that were receiving it prior to this date), therefore the figures in this Housing Quarterly Report will differ to those published in MSD's quarterly Benefit Fact Sheets.

Housing Support Products

Housing Support Products (HSPs) consist of a range of products designed to assist people to achieve or sustain accommodation in the private housing. The use of HSP increased by 29% from last quarter. The value of HSP increased by \$643,456 to \$3,023,656.

\$1,780,342 **Bond Grants** (\$1,434,442)

\$164,779 Moving Assistance (\$118,654)

\$418,705 Rent Arrears (\$292,335)

\$496,792 Rent in Advance (\$415,971)

\$35,539 Tenancy

Transition to Costs Cover Alternative **Housing Grant** (\$27,598)(\$91,200)

\$127,500

= 2,422

Grants for 1,566 distinct clients (total \$3,023,656)

(1,883 grants for 1,239 distinct clients, total \$2,380,200 - 30 June 2022)

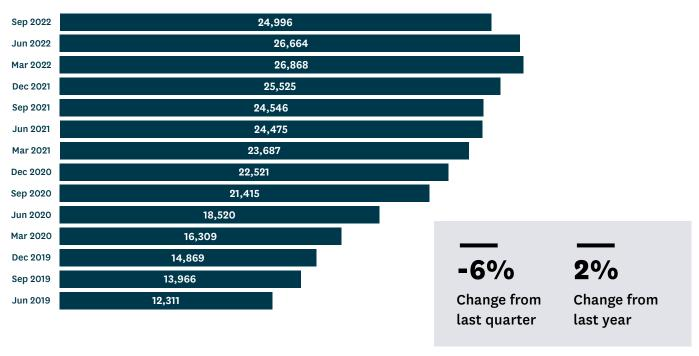
Note:

A client may have multiple grants during the period for different purposes, but will only be counted once in the overall total of distinct clients.

Public Housing Demand

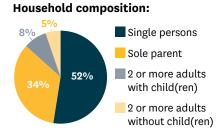
Housing Register

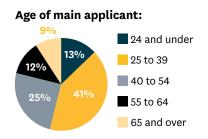
The Housing Register captures the housing requirements of people who have applied for public housing through MSD.

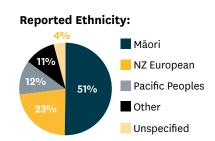


Characteristics of applicants on the Housing Register

As at the end of September 2022 the main characteristics of applicants on the register were:







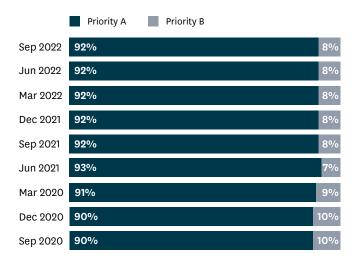
Priority of applicants on the Housing Register

The Housing Register is prioritised by need and consists of applicants who have been assessed as being eligible for public housing.

Priority A applicants are considered to be 'at risk' and include households that have a severe and persistent housing need that must be addressed immediately. Priority B applicants are those with a 'serious housing need' and include households with a significant and persistent need.

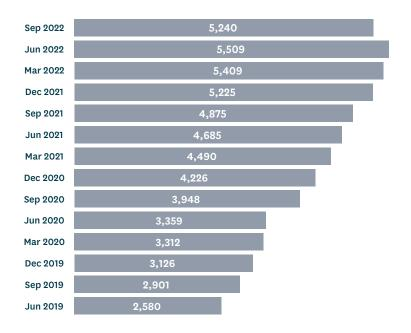
In the September quarter, Priority A applicants on the Housing Register remained at 92% and Priority B applicants at 8%.


Priority of applicants



Transfer Register

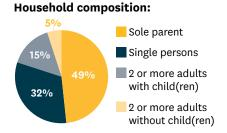
The Transfer Register is prioritised by need and consists of applicants who are already in public housing, but have requested and are eligible for a transfer to another public housing property.

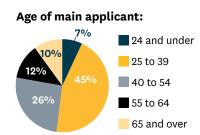


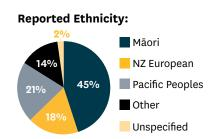


Characteristics of applicants on the Transfer Register

As at the end of September 2022 the main characteristics of applicants on the register were:



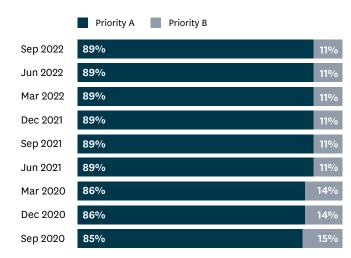




Priority of applicants on the Transfer Register

In the September quarter, Priority A applicants on the Transfer Register remained at 89% and Priority B applicants at 11%.

Priority of applicants



Regional Overview

The demand for public housing has increased across almost all housing regions during the September quarter compared to September 2021. The top five increases by percentage, in the Housing register compared to September 2021 were Southern (26% or 147 applicants), Bay of Plenty (16% or 347 applicants), Canterbury (8% or 165 applicants), Northland (6% or 63 applicants) and Waikato (6% or 147 applicants).

		- 1			
NI	\sim	νtΙ	h	2	nd
IV	u	L	ш	La	пu



Applicants on the Housing Register

1,167 (1,264)

Applicants on the Transfer Register

164 (184)

Public Housing occupied homes Number of EH SNG approved

2,212 (2,218)

Transitional Housing places

239 (252)

433 (455)

Amount of EH SNG approved

\$599,879 (\$595,296)

Auckland



Applicants on the Housing Register

8,066 (8,551)

Applicants on the Transfer Register

2,396 (2,538)

Public Housing occupied homes Number of EH SNG approved

35,042 (34,806)

Transitional Housing places

2,656 (2,496)

8,512 (9,481)

Amount of EH SNG approved

\$20,353,293 (\$24,718,665)

Waikato



Applicants on the Housing Register

2,737 (2,961)

Applicants on the Transfer Register

366 (394)

Public Housing occupied homes
Number of EH SNG approved

4,934 (4,947)

Transitional Housing places

425 (445)

6,385 (6,089)

Amount of EH SNG approved

\$27,788,514 (\$26,223,437)

Bay of Plenty



Applicants on the Housing Register

2,538 (2,690)

Applicants on the Transfer Register

187 (186)

Public Housing occupied homes Number of EH SNG approved

3,105 (3,048)

Transitional Housing places

391 (368)

3,405 (3,799)

Amount of EH SNG approved

\$10,490,392 (\$11,440,644)

East Coast



Applicants on the Housing Register

2,144 (2,307)

Applicants on the Transfer Register

377 (399)

4,252 (4,191)

Transitional Housing places

521 (510)

Public Housing occupied homes Number of EH SNG approved

2,555 (2,762)

Amount of EH SNG approved

\$8,444,290 (\$9,411,115)

Taranaki



Applicants on the Housing Register

710 (752)

Applicants on the Transfer Register

109 (112)

Public Housing occupied homes Number of EH SNG approved

1,224 (1,225)

Transitional Housing places

30 (27)

594 (621)

Amount of EH SNG approved

\$1,271,801 (\$1,352,512)

Central



Applicants on the Housing Register

1,468 (1,577)

Applicants on the Transfer Register

239 (258)

Public Housing occupied homes
Number of EH SNG approved

2,425 (2,442)

Transitional Housing places

168 (168)

1,259 (1,350)

Amount of EH SNG approved

\$2,967,405 (\$3,401,741)

Wellington



Applicants on the Housing Register

2,308 (2,521)

Applicants on the Transfer Register

616 (653)

Public Housing occupied homes Number of EH SNG approved

8,828 (8,843)

Transitional Housing places

588 (564)

3,108 (3,156)

Amount of EH SNG approved

\$11,858,967 (\$11,993,319)

West Coast Tasman



Applicants on the Housing Register

823 (866)

Applicants on the Transfer Register

108 (116)

Public Housing occupied homes Number of EH SNG approved

1,582 (1,598)

Transitional Housing places

97 (94)

1,043 (1,049)

Amount of EH SNG approved

\$1,492,602 (\$1,557,985)

Canterbury



Applicants on the Housing Register

2,283 (2,428)

Applicants on the Transfer Register

584 (585)

Public Housing occupied homes Number of EH SNG approved

8,843 (8,775)

Transitional Housing places

464 (443)

3,551 (3,592)

Amount of EH SNG approved

\$6,035,732 (\$6,067,055)

Southern



Applicants on the Housing Register

705 (695)

Applicants on the Transfer Register

93 (84)

Public Housing occupied homes Number of EH SNG approved

1,851 (1,846)

Transitional Housing places

159 (153)

180 (201)

Amount of EH SNG approved

\$190,752 (\$268,029)

Other/ unknown

Applicants on the Housing Register

47 (52)

Applicants on the Transfer Register

S (-)

Public Housing occupied homes Number of EH SNG approved

- (-)

Transitional Housing places

- (-)

139 (145)

Amount of EH SNG approved

\$250,680 (\$314,085)

- Numbers in brackets denote previous quarter figure.
- Emergency Housing Amount of EH SNG is the total value of grants approved in the quarter ending 30 September 2022, in each housing
- Public Housing Occupied Homes includes Kāinga Ora and community housing provider occupied homes that are either subsidised through Income-Related Rent Subsidy or the tenant is paying market rent, and is at 30 September 2022.

People Housed

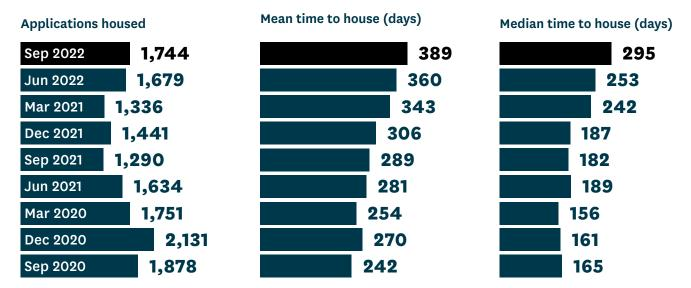
Over the quarter, 1,744 applicants from the Public Housing Register were housed, an increase of 4% from the last quarter. The median time to house these applicants was 295 days, this is 42 days longer than last quarter.

Over the September quarter, 1,626 applicants from the Housing Register were housed, and 118 applicants from the Transfer Register were re-housed. The majority of applicants housed from both registers were for Priority A applicants (1,687 compared to 57 Priority B applicants). A majority of the housed applicants went into Kāinga Ora properties (1,091), while 653 were housed in a community housing provider properties.

Time to House

The length of time an application remains on the Register can be dependent on a number of reasons. For example, an applicant may remain on the Register for a longer period of time where they have specific preferences or requirements about where they need to be housed, have had a change in circumstances while they are on the Register, or seek housing in areas which have high demand.

Time to house is defined as the number of calendar days between the date an application is first confirmed on the Public Housing register as an 'A' or 'B' priority and the date a tenancy is activated for that application.



- · Mean is an average of a set of numbers and median is the central value of a set of numbers.
- $\boldsymbol{\cdot}$ $\;$ The date a tenancy is activated may differ from the tenancy start date.
- This table includes both A and B priority applications.
- · The quarter in which the tenancy was activated is the quarter in which the application has been reported as housed.

Public Housing System Overview - September 2022

The information below illustrates the entries on and off the Public Housing Register for the September 2022 quarter, with the numbers in brackets showing the June 2022 quarter.

32,173

Existing applications from June 2022 quarter

4,912

New entries over September 2022 quarter

(4,979 over June 2022)





30,236

Current applications at 30 September 2022

(32,173 at 30 June 2022)





3,669

Register exits over September 2022 quarter

In the June 2022 quarter, the 2,128 exit reasons were:

376 (520)	3 (5)
Change in household circumstances	Moved to existing public housing tenancy
9 (12)	338 (604)
Declined offer of public housing	No longer eligible for public housing
24 (42)	377 (509)
Moved to emergency housing	Self exit - no longer requires public housing

1,001 (1,236) Moved to private accommodation

1,744	295
Applicants housed over September 2022 quarter (1,679 over June 2022 quarter)	Median time to house (days) over September 2022 quarter (253 over June 2022 quarter)
1,626 (1,583) Housing Register	289 (251) days
118 (96) Transfer Register	371 (330) days
1,687 (1,618) Priority A applicants	300 (260) days
57 (61) Priority B applicants	124 (80) days
1,091 (984) housed in Kāinga Ora properties	329 (287) days
653 (695) housed in CHP properties	194 (182) days

2,327

Tenancies ended over September 2022 quarter

In the June 2022 quarter, the 1,941 tenancy end reasons were:

251 (259)	608 (557)
Moved to private accommodation	Change in household circumstances
770 (639)	• (-)
Moved to new public housing tenancy	Moved as a result of a Tenancy Review
56 (60)	255 (228)
Moved to emergency housing	Unknown

Note: The difference in register flow and outcomes is generally due to tenancy transfers where a tenancy is ended and a household is housed but do not originate from the Public Housing Register. Register exit and tenancy end reasons are measured 28 days after the register exit or tenancy end, to ensure an accurate outcome, and are therefore shown for the previous quarter (June), with a comparative to the previous quarter (March) shown in brackets. Change in household circumstances includes relationship changes, deceased, imprisonment, left NZ, entered residential care, or changes in living arrangements.